### thermo scientific

Collaborative and configurable solutions for your laboratory

inSPIRE collaborative automation platform

04



The Thermo Scientific™ inSPIRE™ collaborative automation platform brings configurable and intuitive solutions to your lab. Its innovative touch-enabled technology as well as flexible and compact design deliver inspired science.

#### Collaboration

The inSPIRE platform works alongside you. Innovative features such as SmartHandles and SmartShelves provide a truly collaborative platform.

#### Versatility

With its modularity, expandability, and the power of Thermo Scientific™ Momentum™ Workflow Scheduling Software, the inSPIRE platform is the perfect solution for a variety of diverse workflows.

#### Configurability

The inSPIRE platform's catalog of configurable components and space-saving design allow you to build the right solution for your current workflow while providing the flexibility to adapt to your evolving needs.





# 1 At-a-glance information Visual indicator of instrument and system health

Thermo Scientific™ SmartHandle color informs users of instrument status, and overall system health. Instruments in warning or error states are identified by a SmartHandle color change which is easily identifiable from across the room.

#### 2 Flexible and configurable

Superior instrument accessibility in a compact vertical design

Configure your inSPIRE platform to meet your needs through our large catalog of components. The modular design enables multiple systems to be joined to create expanded workflow solutions.

#### 3 Spinnaker XT Microplate Robot

Collaborative and safe by design
The inSPIRE platform uses the fully
collaborative Thermo Scientific™
Spinnaker™ Microplate Robot which
has vision teaching, on-the-fly healing,
built-in barcode reading for sample
tracking, a full 360-degree workspace,
an on-board container re-orientation
station and mover-based container
de/re lidding.

#### 4 SmartHandles

Quick and easy instrument access
SmartHandles provide touch enabled
automation control with haptic
feedback allowing users to intuitively
interact and share instruments with
the inSPIRE platform. Requesting an
instrument is easy! Simply grip the
SmartHandle to register your request.
Feedback is provided by the color and
pulse of the SmartHandle.

#### **5** SmartShelves

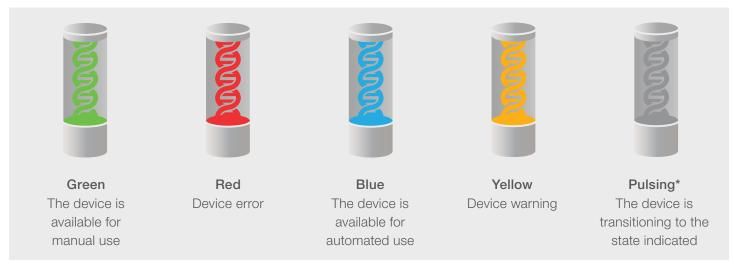
## Actively positioned means no re-teaching required

Quickly and easily supply power and communication to an instrument through each Thermo Scientific™ SmartShelf's built-in communication ports. Depending on the chosen instruments, up to four SmartShelves can be placed on each inSPIRE platform central pole. Spill containment options are available.

# Collaboration

# The inSPIRE platform leverages innovative technology to provide a truly collaborative experience

SmartHandle technology provides at-a-glance system health by the color state



<sup>\*</sup> For example, pulsing green indicates the device is becoming available for manual use

# SmartShelves allow for touch enabled automation and easy instrument access

#### Requesting a device

Grip the SmartHandle for approximately one second, and then release it. The SmartHandle changes (pulsing green).

Wait for the SmartHandle to change (steady green), grip the SmartHandle, and when it vibrates gently swing the SmartShelf outward.



# Returning a device Grip the SmartHandle, and then slowly swing the SmartShelf in toward the center of the inSPIRE platform frame until a click is heard.



# Versatility

## The inSPIRE platform has the versatility to be configured around a variety of workflows

Below are some examples of these workflows. However, the inSPIRE platform can be used for many applications. Ask us to see if we can inspire your workflow.

Analytics | Extractions | Screening | Immunoassays | Compound Management | Sample Preparation

#### Nucleic acid extraction, quantification and normalization

Samples can be stored and extraction can be performed all on one platform.

#### **Core instruments**

- 1. Sealer
- 2. Dispenser
- 3. Reader
- 4. DNA purification

#### 5. Liquid handler







#### Colony picking and growth

Large and small instruments are organized around the central platform to accommodate a complete colony picking and growth workflow.

#### Core instruments

- 1. Sealer
- 5. Liquid handler
- 2. Peeler
- 6. Colony picker
- 3. 4 °C incubator
- 7. Centrifuge
- 4. Shaking incubator





#### **Assay-ready plate preparation**

A tremendous amount of plates can be prepared in a compact space bringing the convenience of automation to plate preparation.

#### **Core instruments**

- 1. Sealer
- 2. Peeler
- 3. Dispenser
- 4. Centrifuge
- 5. Acoustic dispenser
- 6. Labeler
- 7. Carousel





#### **Expandability**

The modular design allows for multiple inSPIRE platforms to be joined. Connect two or more inSPIRE platforms using the Thermo Scientific™ FastTrak™ Microplate Mover.

#### Platforms displayed

- 1. High throughput screening in SPIRE platform
- Compound management and storage inSPIRE platform



#### **Analytics solution**

With our Thermo Scientific™ Vanquish™ HPLC system loading capabilities, the inSPIRE platform can be configured for a complete analytics workflow solution—from sample preparation to detection.

#### **Benefits**

- Integrate one or more Vanquish HPLC and UHPLC systems
- Easy manual access to the Vanquish system
- Post mounted bottle holders and other accessories complete your workflow needs



# Configurability

# Choose the modular components from this catalog to build the solution for your workflow

#### **Main components**

#### Central

Central unit that your configuration of SmartShelves, inSPIRE tables, and other components will be mounted onto.

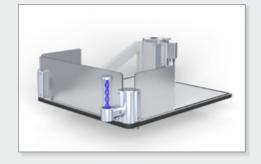
- Four poles which can each support up to four SmartShelves
- Thermo Scientific<sup>™</sup> Spinnaker<sup>™</sup> XT Microplate Robot
- Thermo Scientific<sup>™</sup> Momentum<sup>™</sup>
   Workflow Scheduling Software and
   Host PC
- Built-in ambient microplate storage and guarding available
- Dimensions: 1200w × 600d × 1980h mm (47.2w × 23.6d × 78h in.)




#### **SmartShelves**

SmartShelves with SmartHandles provide touch enabled automation with at-a-glance instrument feedback so you can confidently interact with the platform.

- Built-in power and communication with Momentum software
- Capable of supporting one or more instruments and their reagents
- Positively located eliminating the need for re-teaching
- Supports up to 50 kg (110 lb.) in weight; Dimensions: 565w × 600d mm (22.2w × 25.6d in.)





#### Risers

Instrument risers are the ideal option for adding taller instruments such as the Thermo Scientific™ Cytomat™ 2 C-LiN Automated Incubator Series around the inSPIRE platform.

- Built-in power and communication with Momentum software (options without power and communication are available)
- Multiple sizes available:
   Small (top left), Large (top right),
   Large without power (bottom)



600w × 600d mm (23.6w × 23.6d in.)



1100w × 850d mm (43.3w × 33.5d in.)



1100w × 850d mm (43.3w × 33.5d in.)

#### **Tables**

Tables provide fixed upper and lower surfaces for optimal instrument placement.

- Built-in power and communication with Momentum software
- Configurable with table accessories for additional access and capacity
- Multiple sizes available: Standard (left), Tall (right)



1200w × 800d × 860h mm (47.2w × 31.5d × 33.9h in.)




1200w × 800d × 1000h mm (47.2w × 31.5d × 39.4h in.)

#### **Upgraded main components**

#### Rotating tabletop

The rotating tabletop provides the benefits of SmartHandle technology onto a tabletop. This is the perfect solution for heavier instruments which cannot be supported on a SmartShelf.





#### Mounted shelf

The mounted shelf can be an interior or exterior shelf providing space for instruments, reagents, computers and other scientific accessories. It mounts to two table posts (between upper and lower table surface). Supports up to 15 kg (33 lb);  $800w \times 500d$  mm (31.5w  $\times$  19.7d in.).





#### **SmartSlides**

Thermo Scientific™ SmartSlides incorporate SmartHandle technology with a slide for optimal instrument access in low harder to reach areas. This option is available for tables and risers.









#### **Accessories**



#### Side guarding

Guarding options are available for the narrow side of the inSPIRE platform. Full and half length available.

\* Half length guarding displayed



#### Keyboard mount

Mount a keyboard onto an inSPIRE post to free up table space.



#### Touchscreen monitor mount

Mount the inSPIRE Touchscreen on an inSPIRE post for convenient system interaction.



#### Bottle holder

For easy access to reagents, the bottle holder accessory can support up to six 1-L bottles.\* The accessory can mount to SmartShelves, posts, and tables.

\* Bottles not included



## Post mounted power and communication module

Organize your system's communication and power distribution with an accessible connection point.



#### Mounted SmartJig nest

Provide storage for the SmartJig when teaching or healing workflows are not being performed.



#### Side storage mount

Increase your system's storage space with the side storage mount which provides two additional storage mounting positions.

\* Compatible with random and sequential storage access hotels



#### Power puck holder

Provide quick access to the Spinnaker XT Microplate Robot power puck controller.



#### FastTrak

A plate shuttle system which allows for the transfer of plates from one inSPIRE platform to the next.

\* For more information see page 6

## thermo scientific



Inspire your science today



#### Workflow solutions for automating science

Life science researchers looking to improve workflows or increase efficiency rely on our industry-leading automation solutions of robotic movers, automated incubation, collaborative platforms and workflow scheduling software. Whether automating a single step or an entire workflow, our laboratory solutions deliver increased walk-away time, improved reproducibility and productivity without compromising data quality, allowing our customers to focus on their science.



〒162-0805 東京都新宿区矢来町 113 TEL 03-3235-0661 〒532-0005 大阪市淀川区三国本町2-12-4 TEL 06-6396-0501

Get inspired at thermofisher.com/inspire

Thermo Fisher SCIENTIFIC